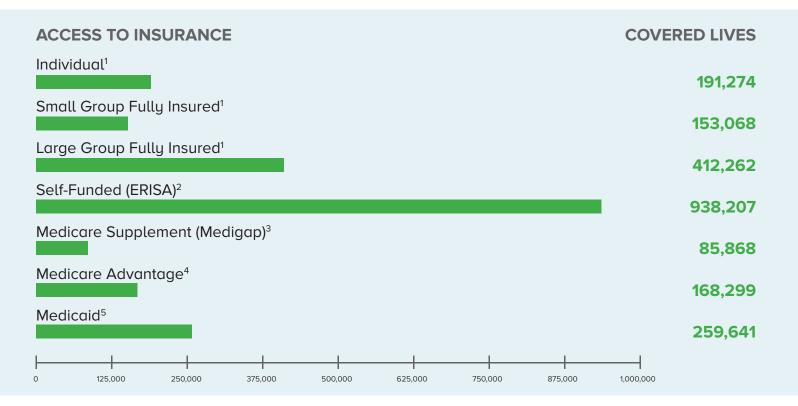


## Utah

### HEALTH INSURANCE BY THE NUMBERS



# Health Insurance Employment in Utah

### **EMPLOYEES**

Health Plan Employees<sup>6</sup> 3,156
Insurance-Related Employees<sup>7</sup> 12,303

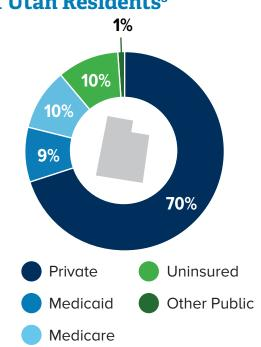
#### **PAYROLL**

Health Plan Employees<sup>6</sup> \$219,167,000 Insurance-Related Employees<sup>7</sup> \$823,007,000

#### **AVERAGE WAGE**

Health Plan Employees<sup>6</sup> \$69,445
Insurance-Related Employees<sup>7</sup> \$66,895

# Health Insurance Coverage of Utah Residents<sup>8</sup>



### **Largest Health Plans by Number of Covered Lives**

Commercial <sup>9</sup>	Aetna, a CVS Health Company	Cigna	Regence BlueCross BlueShield	SelectHealth	UnitedHealthcare
Medigap <sup>10</sup>	Aetna, a CVS Health Company	Cigna	Mutual Of Omaha	Regence BlueCross BlueShield	UnitedHealthcare
Medicare Advantage <sup>11</sup>	Aetna, a CVS Health Company	Humana	Molina Healthcare	SelectHealth	UnitedHealthcare
Medicaid⁵	Healthy U (University of Utah Health Plans)	Molina Hed	althcare	ctHealth Ste unity Care	eward Health Choice Utah

### State Premium Tax Collected12

\$155,655,000

# Individual Marketplace Coverage in Utah

Marketplace Enrollees Receiving Premium Subsidies<sup>13</sup>

, ,

Average Monthly Premium Subsidy in Utah<sup>13</sup>

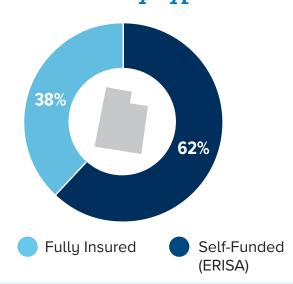
\$368

174,090 (92%)

Percent of Subsidy-Eligible Population Enrolled in Marketplaces<sup>14</sup>

68%

# **Employer-Sponsored** Insurance by Type<sup>15</sup>



## Coverage by Employers in Utah

Share of Workers in Companies Offering Insurance<sup>16</sup>

81%

Share of Workers in Companies Offering a Choice From Among Two or More Plans<sup>17</sup>

77%

Percent of Single Coverage Premiums Paid by Employers<sup>18</sup>

77%

### **Sources & Notes**

All data sources and notes, labeled 1 - 18, are referenced in detail on the "Sources & Notes" page at the end of the full report, or at this link: http://www.ahip.org/2021-State-Data